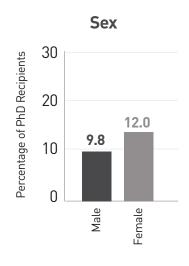
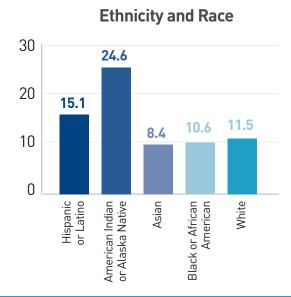
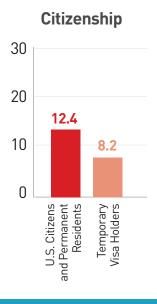


Intersection of Disability, Other Identities, Age and Employment Sector for PhDs in 2021

Science and Engineering PhD Recipients with One or More Disabilities by Other Demographics







PhDs with one or more disabilities in science, engineering, and health fields are relatively evenly distributed across demographics, with notably higher than average disability rates for those who identify as American Indian or Alaska Native. Employed disabled PhD recipients are contributing across all sectors.

Science, Engineering, and Health PhDs with One or More Disabilities by Age and Employment Sector

